





LargoMatch 2000

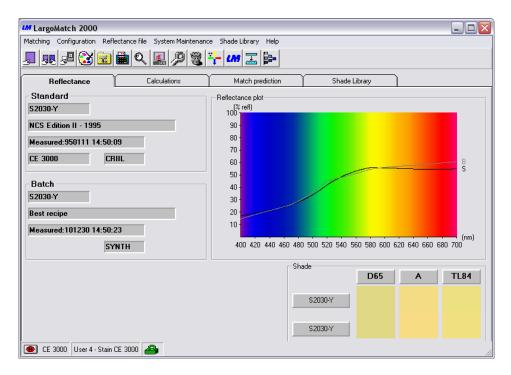
www.largoinnova.com

when colour counts



LargoMatch 2000 Woodstain

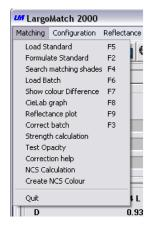
LargoMatch 2000 is a colour match prediction system with features for quality control, recipe calculation, batch correction, recipe management, analyze etc for laboratory and production. The software has a built in tool for preparation of colour calibration databases for production and tinting systems with specials for Woodstain as well as possibility for transfer of recipe to dosing system or LargoTint 2000 on tinting machine.



For easy navigation in the software the screen has 4 main sections:

Reflectance, shows the reflectance curves for Standard and Batch Calculations, shows chosen calculation e.g. colour difference in CIELab Match Predictions, formula/recipes calculated are shown Shade Library, saved data on recipes or shades/standards are shown

Just click on each tab to view information and data.



On top row you will find scroll down lists for Matching, Configuration, Reflectance file, System Maintenance, Shade Library and Help. In each list you have access to the functions by click on selected row or by the functions key e.g. F2 for matching.

The most frequently used functions you reach by the short-cuts or in the toolbar





LargoMatch 2000 Woodstain

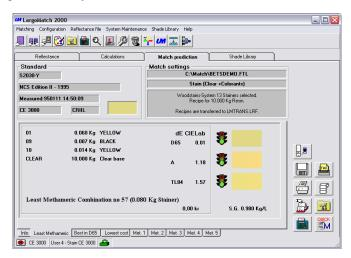
Match Prediction

Each tab in LargoMatch 2000 Woodstain is designed for easy access of information.

For match prediction the standard used for recipe is shown with name, number, date of measurement, type of spectrophotometer, its settings and the shade.

The Match settings give you an overview of which and kind of database used, how many bases and colorants, Contrast Ratio etc within it.

To improve the utilization of pigments and colorants it is possible to pre-select, lock, lock out and group them for availability when predicting recipes. In LargoMatch 2000 Woodstain you have the special feature **Logical Match** excluding complement



colorants/pigment combinations for even safer recipe calculation.

The recipe itself is present in the left part with the number/code, amount and name of the component. On the right hand you find the colour difference in selected colour difference equation and illuminant. The traffic lights symbolise a good or poor match. To the right the shade is visualised in each light source for standard and recipe.

Result flaps

Info overview with number of combinations tested and the results

Least Methameric the least metameric recipe

Best in XXX best recipe in illuminant 1, default setting D65

Lowest cost best recipe considering to cost

Met 115 the best following recipes depending on chosen setting

"Recipe after match" in Match tolerances

Icons

When a match prediction is done, icons appear on right side of screen with icons for choices you have for the calculated recipe. Depending on settings in set up and database file you can create recipe, transfer it to LargoTint 2000, send it as a fax. Save displayed recipe in selected shade library or Print a list or label. Test any of the combinations inside the set tolerance, Go to Set up for changing matching setting, Match loaded standard with selected database or Make a QuickMatch (useful when database has a large numbers of colorants e.g. >25, to find out if you can match the shade).



Batch correction

If a correction on predicted recipe is needed you may use Production Correction which calculates additions to an existing batch (common when deviations have been caused by the production method or temporary raw material deviations) or Laboratory Correction where a new recipe is calculated based on the outcome of the loaded batch.

It is possible to create own macros for different functions in the toolbar. Very useful default macros are the calculator which brings you step by step thru the match prediction (Load standard, Select database, Calculate recipe) and the adjustable wrench for correction (Load standard, Load batch, Correct).





Largo innova

LargoMatch 2000 Woodstain

LargoMatch 2000 Woodstain use different file format depending on what kind of information you want to save.

Reflectance File

A data file where measurement data can be stored, together with a number and a name to identify the sample, pigment concentrations (for database samples), sample contrast ratio (if measured) and sample gloss information (if measured). The current settings of the spectrophotometer being used, the spectrophotometer model, and the date and time for the measurement are saved as well.

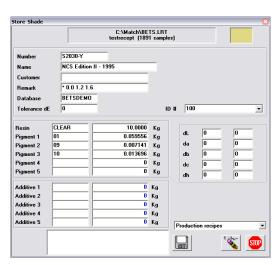
Shade library

The shade library file can be created in two different formats, .LRF for measurement data only, tolerance on dE, tinting system recipes, production recipes, waste paint information, production batch statistics or .LRT with extended sample information e.g. individual tolerances on dL, da, db, dc and dh.

The Recipe management for Tinting systems is a Tool for easy administrating recipe files such as update prices, fan decks and products

Database File

This file contains all information needed about your products base and colorants (format .FTL).

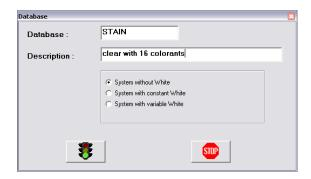


Database Types

In LargoMatch 2000 Woodstain the colour calibration database may be prepared for different purposes with constant, variable or without White.

The calibration mixtures are made with a transparent medium to show the effect different concentrations of dyes and pigments have on the substrate. The wood itself and the thickness of the layer equally influence the resulting shade, when a stain is applied on a piece of wood. Type of topcoat and application method of course also affects the appearance.

The selection of the wood substrate you choose should represent the whole range of varieties you find in the same kind of wood. It is possible to load up to 9 levels per pigment.





Largo innova

LargoMatch 2000 Woodstain

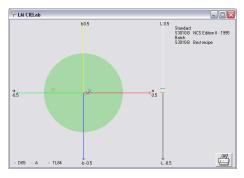
More features in LargoMatch 2000 Woodstain:

Colour difference CIELab, CIELch, CIE94, ANLAB Lab, ANLAB Lch, HUNTERLAB Lab, HUNTERLAB Lch, CIE Luv, JPC 79, FMC2, DIN99, CMC (1:1), CMC (2:1) with individual setting of L:c

Index CIE Whiteness index, CIE Yellowness Index, CIE Tint Illuminants D65, C, A, TL84, CWF, WWF, NFL, TL83, CR84

Observer 2° and 10° standard

Plot CIELab graph, reflectance curves, K/S, Log K/S



Strength calculation/adjustment for control of colour strength at XYZ or Absorption max and, if needed, calculate polymer or pigment additions for strength correction

Test opacity showing Contrast ratio (C.R.) calculated on the Y-value or, if system is configured for measuring databases, the C.R. calculated at the wavelength with least hiding **Min L** value for light shades

Texture correction when comparing plain sample with textured

Search matching shades, measured or entered values for XYZ, CIE Lab or CIE Lch

Keyboard input of reflectance values or recipes

Synthesise sample creates shade from selected database by entering a recipe **FileMatching** feature used to match an interval or all samples saved in a reflectance file according to selected database and matching conditions. The recipes will automatically be saved in dedicated shade library.

Options

NCS calculation

for exact NCS code and closest NCS standard on loaded standard (special licence, demands correlation of spectrophotometer in use)

Create NCS colour calculates and create a recipe for any NCS colour code (without a physical sample).

